

School Admission Arrangements 2022-23, and Mainstream Home to School Transport Policies 2022-23

1. Privacy Statement

2. School Admission Arrangements - Community and Voluntary Controlled Schools

1. Do you agree with the Proposed School Admission Arrangements for 2022- 2023 and Published Admissins Numbers fro Community and Voluntary Controlled Schools?

			Response Percent	Response Total
1	Yes	<div></div>	100.00%	2
2	No		0.00%	0
			answered	2
			skipped	0

3. Designed Catchment Areas for Community and Voluntary Controlled Schools 2022- 23

2. Do you argee with the propsed catchement areas for our Community and Voluntary Controlled Schools for 2022-23

			Response Percent	Response Total
1	Yes	<div></div>	100.00%	2
2	No		0.00%	0
			answered	2
			skipped	0


4. Coordinated Admissions Scheme

3. Do you agree with the proposed Coordinated Admissions Scheme for 2022-2023?

			Response Percent	Response Total
1	Yes	<div></div>	100.00%	2
2	No		0.00%	0
			answered	2
			skipped	0


5. In Year Coordinated Admissions Scheme

4. Do you agree with the proposed In Year Coordinated Admissions Scheme for 2022-2023 ?

			Response Percent	Response Total
1	Yes		100.00%	2
2	No		0.00%	0
			answered	2
			skipped	0


6. Mainstream Home to School Transport Policy 2022-2023

5. Do you agree with the Mainstream Home to School Transport Policy for 2022-2023

			Response Percent	Response Total
1	Yes		100.00%	2
2	No		0.00%	0
			answered	2
			skipped	0


7. Designated Transport Areas 2022-2023

6. Do you agree with the Designated Transport Areas for 2022-2023


			Response Percent	Response Total
1	Yes		100.00%	2
2	No		0.00%	0
			answered	2
			skipped	0

8. Respondent Details



7. Please tick the box that best describes you:

			Response Percent	Response Total
1	I am a parent / carer of a child at Primary, Infant or Junior School in		50.00%	1


7. Please tick the box that best describes you:

			Response Percent	Response Total
	Swindon			
2	I am parent / carer of a child at a Secondary School in Swindon		0.00%	0
3	I am a parent of a child in a School outside of Swindon		0.00%	0
4	I represent a Primary, Infant or Junior School in Swindon		50.00%	1
5	I represent a Secondary School in Swindon		0.00%	0
6	I represent a School outside of Swindon		0.00%	0
7	I am a Parish, Town or Ward Councillor for Swindon Borough Council		0.00%	0
8	other		0.00%	0
			answered	2
			skipped	0

9. Do you consider yourself to have a disability?

			Response Percent	Response Total
1	Yes		50.00%	1
2	No		50.00%	1
			answered	2
			skipped	0

10. What do you consider, best describes your ethnicity?

			Response Percent	Response Total
1	White British		100.00%	2
2	White European		0.00%	0
3	White Other		0.00%	0
4	Black African		0.00%	0
5	Black British		0.00%	0
6	Black Caribbean		0.00%	0

10. What do you consider, best describes your ethnicity?

			Response Percent	Response Total
7	Black Other		0.00%	0
8	Asian Indian		0.00%	0
9	Asian Bangladeshi		0.00%	0
10	Asian British		0.00%	0
11	Asian Pakistani		0.00%	0
12	Asian Other		0.00%	0
13	Mixed White & Black Caribbean		0.00%	0
14	Mixed White & Asian		0.00%	0
15	Mixed White and Black African		0.00%	0
16	Mixed Other		0.00%	0
			answered	2
			skipped	0